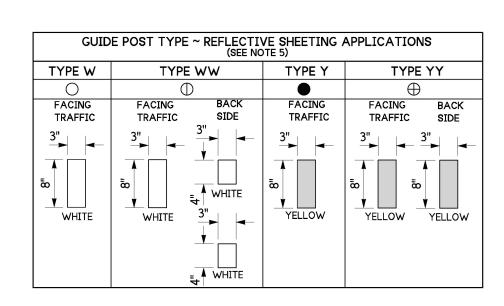
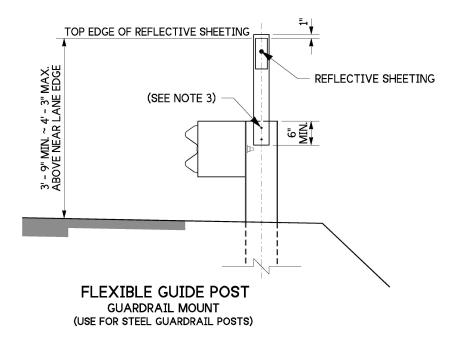


GUARDRAIL MOUNT (USE FOR WOODEN GUARDRAIL POSTS)

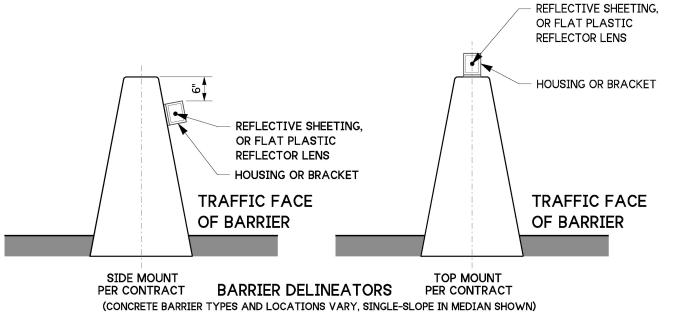


TOP EDGE OF REFLECTIVE SHEETING 2' - 0" MIN. 3' - 9" MIN. ~ 4' - 3" MAX. ABOVE NEAR LANE EDGE 8' - 0" MAX. REFLECTIVE SHEETING FLEXIBLE GUIDE POST SURFACE MOUNT



NOTES

- 1. Guide Posts and Barrier Delineators per Standard Specification Sections 8-10, 9-17 and 9-18.
- 2. Guide posts shall be fastened to the wooden quardrail post using two 2" x 3/8" (in) LAG screws with washers, along centerline of post. Also acceptable is any approved attahment method submitted by the quide post manufacturer.
- 3. Guide posts shall be fastened to the steel quardrail posts using two Hot Dip galvanized $2'' \times 3/8''$ (in) bolts with a washer on both sides, a lock washer, and nut. The nut shall be tightened to properly compress the lock washer. The drilled holes in the quardrail post web shall be painted with galvanizing repair paint as described in Standard Specification Section 8-11.3(1)B. Also acceptable is any approved attachment method submitted by the quide post manufacturer.
- 4. Spacing of Barrier Delineators shall be as shown in the Plans.





Oct 16, 2023

GUIDE POSTS AND BARRIER DELINEATORS

STANDARD PLAN M-40.10-04

SHEET 1 OF 1 SHEET

